



2 0 1 3
Canadian Warranties
Plus
Dealer Listings



00X38-A13-W000

OD	OMETER	CHANC	E REC	ORD
	Should	d it be	nece	essai
_	_			

ry to install a new odometer, please have your Acura dealer record the date of change and the kilometres listed on the original odometer here.

ODOMETER CHANGE AT:				
км	DATE	D	м	Υ

Acura Owner's Guide To Warranty And Maintenance

This booklet provides valuable information about the Acura Five Year No Small Print Warranty and maintenance of your new Acura. Keep it with your Owner's Manual for quick, convenient reference.





## Table Of Contents

Welcome3
WARRANTIES
Warranty overview4
Warranty chart5
Major component warranty parts list6
Associated warranties overview9
Distributor's warranty9
Major component warranty10
Emission control systems warranty10
Emission parts list
Rust perforation warranty
Surface corrosion warranty
Audio components warranty14
Battery warranty14
Accessories warranty
Replacement parts warranty16
Replacement muffler lifetime limited warranty16
Tire warranty
Warranty Limitations/Exceptions

Away from home repairs20
Acura Plus/Roadside assistance21
CUSTOMER RELATIONS
Change of address/Ownership/Leasing22
Privacy Statement
Acura Client Services Department23
1
ACURA CAR CARE
Caring for your new Acura24
Genuine Acura parts and service overview28
•
MAINTENANCE
Recommended Maintenance schedule
Preventive maintenance
DEALER LISTING
See Centre Section
See Colline Seedion

### Dear New Acura Owner,

Thank you for choosing Acura and welcome to the advanced world of Acura ownership.

At Acura we believe driving an incredibly advanced luxury vehicle should go beyond exhilarating engineering and industry-leading amenities. That's why Acura is committed to ensuring your ownership experience is as rewarding as it is worry-free, with new owners benefiting from 4-year, 24-hour Acura Roadside Assistance . The optional Acura Plus program also allows you to choose the terms that suit your requirements.

Plus, with the factory-trained technical expertise and superior customer service offered through your Acura dealer, peace of mind and a highly skilled hand are never far away.

For the Acura dealer nearest you please visit www.acura.ca, call 1-888-9-ACURA-9 or refer to the dealer listing following page 31 in this guide.

Again, welcome to the advanced world of Acura ownership and the beginning of an exhilarating experience powered by automotive technology. Advanced by Acura, driven by you.

Sincerely,

Jerry Chenkin

**Executive Vice President** 

### The Acura Five Year No Small Print Warranty. Your Secure Future Is Guaranteed.

Because your new Acura is an important personal investment, we designed the Acura No Small Print Warranty to act as a guaranteed investment certificate.

In fact, its remarkable protection takes the incredible value of the Acura you have invested in, and increases it even further.

The Acura Five Year/100,000 Km No Small Print Warranty set a new industry standard when it was introduced. Today it continues to be a benchmark in customer protection and owner satisfaction.

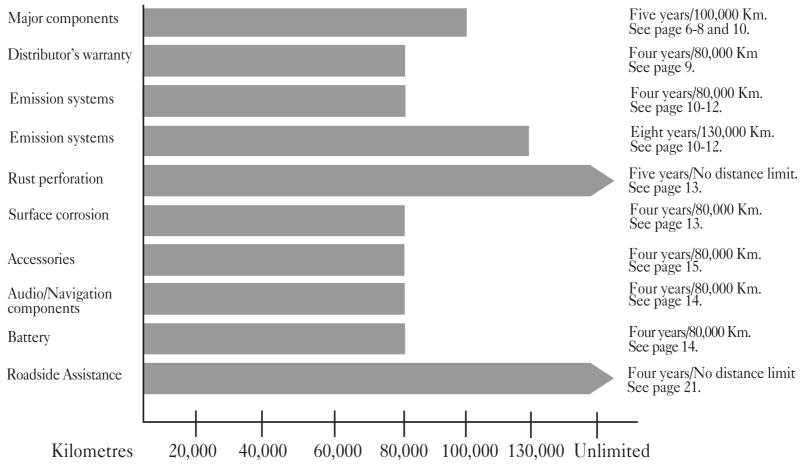
The warranty information on the following pages covers all new Acura vehicles manufactured by Honda Motor Company Ltd., sold by authorized Acura dealers within Canada, and normally operated in Canada.

For your added peace of mind, it is backed by Honda Canada Inc., on behalf of Honda Motor Co. Ltd., Tokyo, Japan. Wherever you see the word "Acura", you may assume that it refers to either Honda Canada Inc., or Honda Motor Company Ltd., whichever is more appropriate to the text.

In addition to the Acura Five Year/100,000 Km No Small Print Warranty, you and your new Acura are also protected by an additional series of warranties for items such as emission controls, body corrosion, and more. Specific details on these warranties are also included in this section.

Take a few moments to review them. You'll find them refreshingly straightforward, and very reassuring.

### 2013 Warranty Coverage. Acura Elevates Your Comfort Quotient.



The owner of the vehicle is responsible to report to an authorized Acura dealer in Canada any items which they feel are defective, and request warranty coverage, if applicable, within the terms of the warranty. The vehicle must be made available to the dealer for warranty repairs within the warranty period.

### Acura Warranty Protection Makes Major Components a Minor Concern

Remarkable as the Five Year /100,000 Km No Small Print Warranty is, there are some things about it that make it even more so. For instance, you pay nothing extra for this extensive coverage. It's as much a part of your new Acura as the wheels and engine.

Also, there are no deductibles to pay should your Acura ever require repairs covered by this warranty.

And, if you sell your Acura before the warranty expires, the Acura Five Year /100,000 Km No Small Print Warranty transfers to the new owner - at no charge. A welcome fact that can make your Acura worth even more at trade-in time.

Here's a check list of all the items covered by the Acura Five Year /100,000 Km No Small Print Warranty. It goes well beyond traditional power train warranties to include:

### **ENGINE**

Cylinder block and all internal parts
Cylinder head and all internal parts
Camshaft and valve train
*Timing belt, balancer belt and tensioner (if equipped)
Oil pressure switch
Oil pump
Oil pan
Seals and gaskets
Flywheel
EFI main relay
V6 water passage gasket
**Turbocharger and all internal parts

<sup>\*</sup> Timing belts are considered to be a maintenance item. If replacement at or before (at the customer's discretion) the scheduled interval (see the owner's manual) is required, such replacement is the vehicle owner's responsibility and is not covered by warranty.

<sup>\*\*\*</sup> Always use Acura 5W30 full synthetic motor oil, or an equivalent synthetic oil that meets the HTO-06 standard.

#### **ENGINE COOLING TRANSAXLE STEERING** Steering gearbox and all internal Transmission and differential housing Radiator parts and seals and all internal parts Cooling fan thermoswitch Steering rack end bushings Transmission cooler Water pump Tie rods and tie rod ends Driveshafts Steering fluid cooler **FUEL** CV joints, including boots Power steering pump and hoses Fuel pump 4WD transfer case Fuel level sending unit **ELECTRICAL CLUTCH** (EXCLUDING FRICTION MATERIALS) **OCCUPANT PROTECTION** Starter motor and relay Alternator Clutch master cylinder Seat belts Voltage regulator/rectifier Seat belt warning control unit Slave cylinder Ignition switch SRS air bag module Headlight switch Release and pilot bearings SRS control unit/sensors Windshield wiper switch Seals and pressure plates SRS harness Windshield wiper motor (front)

Any components not specifically listed above are excluded from the Major Component Warranty.

# Acura Warranty Protection Makes Major Occupant Protection Components a Minor Concern.

### **SUSPENSION**

# Control arms Front and rear knuckles/hubs Ball joints Wheel bearings (front and rear) Stabilizer bar Damper forks Front and rear beam Trailing arm

**BRAKES** (EXCLUDING FRICTION MATERIALS & ROTORS)

	Master cylinder
/	Front calipers
	Rear wheel cylinders/calipers
/	Vacuum booster/check valve
/	Proportioning valves
/	Metal lines
/	ABS modulator
/	ABS accumulator
/	ABS pump
/	ABS wheel sensors
/	ABS control unit

Any components not specifically listed above are excluded from the Major Component Warranty.

### Additional Warranties For Your Extra Protection.

While the Acura No Small Print Warranty is one of the best in the business, your Acura's protection goes even further by providing you with a comprehensive safety net of additional warranty packages.

Like the Acura No Small Print Warranty, there is no extra charge for this protection. These warranty packages may be transferred to a new owner at no additional charge. And there is no deductible charge for any repair made under them.

For up to four years from the original vehicle registration date, towing to the nearest Acura dealer is also covered if the failure is warrantable and as a result, the vehicle is inoperable or unsafe to drive.

As is the case with all warranties, there are some exceptions to the rule. Differences in driving styles, regional driving conditions, and items which, through normal wear, require regular maintenance or replacement are exempted from warranty coverage. We have taken great care to see that they have been properly highlighted in this booklet. We think you will find these addenda to be most reasonable, and of little ground for concern.

All Acura warranties begin on the date the vehicle is delivered to the first retail purchaser or, if the vehicle is leased or placed in service as a demonstration vehicle, the date the vehicle is first placed in service.

#### 1. YOUR DISTRIBUTOR'S WARRANTY.

Four Years or 80,000 Km, whichever occurs first.

This warranty is your guarantee that under normal use and maintenance, your new Acura (including all major components) will be free from any defects in material and workmanship.

If any defects should be found and reported to an Acura dealer during the warranty period, necessary repairs and/or replacements with new Acura parts or Acura-approved equivalents will be made at no cost to you for parts and labour immediately upon acknowledgement by Acura that such defects are attributable to faulty material or workmanship at the time of manufacture.

Please note, light bulbs and wiper inserts are limited to one year/20,000 Km, whichever comes first. Any other exceptions to this warranty are outlined on pages 17-19 of this booklet.

### Additional Warranties For Your Extra Protection.

#### 2. YOUR MAJOR COMPONENT WARRANTY.

Five years or 100,000 Km, whichever occurs first.

This warranty takes over upon expiry of your Distributor's Warranty. It is free to the original owner, and transferrable to subsequent owners upon registration with Acura. Your Major Component Warranty coverage is limited to the items listed on pages 6 - 8.

Your Major Component Warranty guarantees that, under normal use and maintenance, all specified major components will continue to be free from defects in material and workmanship.

Should any defects be found in these components and the vehicle is made available to an Acura dealer within the warranty period, necessary repairs and replacements with new or remanufactured Acura parts or Acura-approved equivalents will be made at no cost to you for parts and labour immediately upon acknowledgement by Acura that such defects are attributable to faulty material or workmanship at the time of manufacture. Please refer to pages 17-19 for exclusions or situations under which these items may be excluded from coverage.

### 3. YOUR EMISSION CONTROL SYSTEMS WARRANTY.

Four years or 80,000 Km, whichever occurs first.

This warranty guarantees that the emission control

systems in your new Acura conform with all published Canadian Federal and Provincial emission control standards.

Any defects in material and workmanship in the emission control systems which cause non-compliance with those standards will be repaired or replaced with new Acura parts or Acura-approved parts at no cost to you.

This will be done immediately upon acknowledgement by Acura that such defects are attributable to faulty material or workmanship at the time of original manufacture.

If your vehicle is registered in a province where that province or your local jurisdiction has a mandatory Inspection and Maintenance (I/M) program, you may also be eligible for Emissions Performance Warranty coverage for a period of 4 years/80,000 km, whichever comes first. Under this warranty, if your vehicle fails an approved I/M test, Acura will repair, replace or adjust any necessary emission control system part listed on pages 11 and 12 without charge for labour, diagnosis or parts.

Please turn to pages 17-19 of this booklet for a brief explanation of exceptions to this warranty.

### **Emissions Parts List**

### PARTS COVERED FOR 4 YEARS/80,000 Km BY THE EMISSIONS WARRANTIES

NOTE: Your vehicle may not be equipped with all the parts listed. Other parts may be covered. Contact an authorized Acura dealer for further information.

# **EVAPORATIVE AND REFUELING EMISSIONS CONTROL SYSTEM**

/	Fuel tank
/	Fuel tank vapour recirculation tube
/	Fuel tank vapour control valves*
/	Fuel tank vapour/liquid separation control valves*
	Fuel tank pressure sensor
	Fuel pressure regulator
/	Fuel filter *
/	Fuel fill pipe
/	Fuel fill cap
/	Evaporative emissions canister
/	Evaporative emissions valves
/	Evaporative emissions lines and hoses

## EXHAUST GAS RECIRCULATION (EGR) SYSTEM

	EGR pipe
	EGR valve
/	EGR valve position sensor

### **EXHAUST SYSTEM**

*	Three-way catalytic converter
/	Exhaust pipe (engine to catalytic converter or between converters)
/	Exhaust manifold

★ Indicates parts covered for 8 years/130,000 Km.

### **CRANKCASE CONTROL SYSTEM**

/	Positive crankcase ventilation (PCV) valve
<b>/</b>	Engine oil fill cap

\* Fuel filter replacement and fuel tank flushing are covered when contamination results from a defect in material or workmanship.

### **INTAKE AIR SYSTEM**

/	Throttle body
/	Throttle position sensor
/	Throttle actuator
/	Mass airflow sensor
/	Intake manifold assembly
/	Intake manifold tuning valve assembly
/	Air cleaner housing
/	Air cleaner housing cover
/	Air cleaner element **
/	Intake air resonator
/	Intake air ducts

<sup>\*\*</sup> Covered up to the first required replacement only; see the maintenance schedule in the owner's manual.

### **Emissions Parts List**

### **IGNITION SYSTEM**

/	Ignition coils
/	Crankshaft position sensor
/	Camshaft position sensor
/	Spark plugs

### **VALVE TIMING/CONTROL SYSTEM**

/	Rocker arm control valve assembly	
/	Rocker arm control oil pressure switch/sensor	
/	Rocker arm oil control solenoid	
/	Variable valve timing control actuator	
/	Variable valve timing control oil control solenoid valve	


### **FUEL INJECTION SYSTEM**

Engine/powertrain control module (ECM/PCM) (including barometric pressure sensor and software upgrades)  Fuel injectors  Fuel rail & fuel lines	
Fuel rail & fuel lines	
MAP sensor	
Oxygen & air fuel ratio sensors	
Engine coolant temperature sensor	
Intake air temperature sensor	
Thermostat  Knock sensor	

### TRANSMISSION CONTROL SYSTEM

/	Input shaft (mainshaft) speed sensor	
/	Output shaft (countershaft) speed sensor	
/	Shift solenoid and clutch pressure control solenoid valves	
/	Transmission fluid pressure switch	
/	Shift control solenoid valves  Transmission range sensor	
/		

### **MISCELLANEOUS PARTS**



### **OBD SYSTEM**

*	Data link connector (DLC)
*	Malfunction indicator lamp (MIL)

★ Indicates parts covered for 8 years/130,000 Km.

### Additional Warranties For Your Extra Protection.

#### 4. YOUR RUST PERFORATION WARRANTY.

Five years. No distance limit.

This warranty is your guarantee that your new Acura vehicle's body will be free from perforation due to corrosion from the inner surface through to the outer surface of the body for a period of five years from the date of first registration.

Components of the vehicle body include any moving or non-moving metal parts of the vehicle chassis, but do not include those components which form part of the vehicle power train, steering, suspension, braking, cooling, heating or exhaust systems, or metal trim and mouldings.

Application of additional corrosion inhibiting materials is unnecessary and not recommended by Acura.

### 5. YOUR SURFACE CORROSION WARRANTY.

Four years or 80,000 Km, whichever comes first.

Surface corrosion is defined as corrosion affecting the readily visible surface area of any components of the vehicle's body. It does not include the vehicle underbody, external damage to paint or plated surfaces or corrosion caused by stone chips or other impacts.

This warranty guarantees that the surface of your new Acura's body will be free from any readily visible corrosion for a period of four years/80,000 km from the date of first registration.

Additionally, this warranty guarantees that your new Acura will be free from any paint related defects for four years/80,000 Km.

If any defects which cause perforation or surface corrosion should be found and reported to an Acura dealer during the periods stated, Acura will repair or replace such defect to any original body panels, including those repaired or replaced under this warranty, provided that you demonstrate adherence to the care and maintenance guidelines as outlined in this booklet.

All defective parts replaced under this warranty become the property of Acura.

Please note, to retain full warranty coverage, body panels replaced due to accident or damage, must be genuine Acura parts or Acura-approved parts. Also, paint damage caused by road debris, acid rain, tree sap, bird droppings and industrial fallout are not covered by this warranty.

You will find further details on pages 17-19 of this booklet.

### Additional Warranties For Your Extra Protection.

#### 6. YOUR AUDIO AND NAVIGATION COMPONENTS WARRANTY.

Four years or 80,000 Km, whichever comes first.

This warranty guarantees that each original equipment or genuine Acura accessory radio, compact disc player, DVD-A player, compact disc changer and navigation system will be free from defects in material and workmanship for a period of four years/80,000 Km from date of first registration.

If any defects should be found and reported to an Acura dealer within this period, necessary repairs or replacements with new or remanufactured Acura parts or Acura-approved equivalents will be made at no cost to you for parts and labour immediately upon Acura's acknowledgement that such defects are attributable to faulty material or workmanship at the time of manufacture.

Dealer installed audio and navigation components that are not genuine Acura are not covered by this warranty.

Pages 17-19 of this booklet contain any exceptions or exclusions from this warranty.

#### 7. YOUR BATTERY WARRANTY.

Four years or 80,000 Km, whichever comes first.

This warranty is your guarantee that the original battery installed in your new Acura will be free from defects in material and workmanship for a period of four years from date of first registration.

If any defects should be found and reported to an Acura dealer within the four year/80,000 Km warranty period, the battery will be replaced at no cost to you for parts and labour immediately upon Acura's acknowledgement that such defects are attributable to faulty material or workmanship at the time of original manufacture.

Exclusions to this warranty are noted on pages 17-19 of this booklet.

#### 8. YOUR GENUINE ACURA ACCESSORY WARRANTY

Four years or 80,000 Km, whichever comes first.

This warranty guarantees that Genuine Acura accessories installed by an Acura dealer at time of, or prior to, retail sale of the vehicle, will be free from defects in material and workmanship for a period of four years or 80,000 Km from date of first registration.

Accessories installed by an Acura dealer after retail sale are warranted for the remainder of the four years/80,000 Km, but not less than one year/20,000 Km from the date of installation. Accessories purchased from but not installed by an Acura dealer are covered for one year/20,000 Km from the purchase date.

### **EXCEPTIONS:**

Nose Masks 1 year Apparel 30 days

Aluminum Rims Surface finish damaged by external

causes (i.e. car wash, curb, stone chipping, non OE wheel weights).

Light Bulbs 1 year/20,000 km, whichever

comes first.

If any defects should be found and reported to an Acura dealer within the specified period, necessary repairs or replacements will be made at no cost to you immediately upon Acura's acknowledgement that such defects are attributable to faulty material or workmanship at the time of original manufacture. If the accessory was installed by anyone other than an Acura dealer, it will be repaired or replaced without charge for the parts, but you must pay the labour.

Exclusions to this warranty are noted on pages 17-19 of this booklet.

### Additional Warranties For Your Extra Protection

#### 9. YOUR GENUINE ACURA REPLACEMENT PARTS WARRANTY

One year or 20,000 Km, whichever comes first.

This warranty guarantees that Genuine Acura replacement parts purchased by you will be free from defects in material or workmanship for a period of one year/20,000 Km from their date of purchase.

If any defects should be found and reported to an Acura dealer within this period, necessary repairs or replacements will be made at no cost to you immediately upon Acura's acknowledgement that such defects are attributable to faulty material or workmanship at time of original manufacture. If the part was installed by anyone other than an Acura dealer, it will be repaired or replaced without charge for the part, but you must pay the labour.

Exclusions to this warranty are noted on pages 17-19 of this booklet.

Parts or components replaced during the original vehicle warranties receive the balance of the original applicable warranty.

### 10. YOUR REPLACEMENT MUFFLER LIFETIME LIMITED WARRANTY

This warranty guarantees that genuine Acura replacement mufflers will be free from defects in material and workmanship for as long as the original purchaser of that muffler owns the Acura vehicle on which it was installed by an authorized Acura dealer.

If any defects should be found and reported to an Acura dealer, replacement will be made at no cost to you for parts or labour.

Exclusions to this warranty are noted on pages 17-19 of this booklet.

### 11. YOUR TIRE WARRANTY

The tires originally installed on your new Acura vehicle are warranted by their respective manufacturers and not by Acura. If an original tire on your new Acura has a defect in material or workmanship, please contact the tire manufacturer or ask your authorized Acura dealer for assistance.

### Exceptionally Few Exceptions.

### YOUR DISTRIBUTOR'S WARRANTY, MAJOR COMPONENT WARRANTY AND EMISSION CONTROL SYSTEMS WARRANTY COVER:

Any factory installed part, except normal maintenance or expendable parts specifically listed in the following two paragraphs:

Normal maintenance includes wheel balance, alignment and tire rotation, brake and clutch adjustment, tightening of nuts, bolts and fittings, engine tune-up, headlight alignment, and general adjustments which may from time to time be required.

Expendable parts include replacement of spark plugs, filters, fuses, brake linings, clutch friction disc, belts, coolants, hoses, lubricants, and other parts subject to natural wear. Light bulbs are limited to 1 year/20,000 Km. Floor mats are limited to one year.

### **NO WARRANTY SHALL COVER:**

- 1. Any repairs required as a result of a lack of required maintenance or use (e.g. recharging discharged batteries).
- 2. Any repairs required as a result of a collision, accident, neglect, racing, or misuse.
- 3. Any repairs required as a result of remodeling or modifications made to accommodate or install any accessories, attachments, parts or devices which have not been tested and approved by Acura.
- 4. Any vehicle on which the odometer or emission control systems have been altered, modified or remodeled and rendered inoperative or the true distance travelled cannot be determined.

- 5. Any warranty repair not diagnosed and/or performed by an authorized Acura dealer.
  - 6. Deterioration due to normal wear or exposure.
- 7. Vehicles which have for any reason been declared a total loss or sold for salvage purposes or reconstruction.
- 8. Vehicles which have been repaired with parts not made or supplied by Acura, and this part is responsible for the failure or malfunction.
- 9. Damage to paint, glass, and other exterior items due to road hazards.
- 10. Resurfacing/replacing brake rotors due to corrosion, brake squeal or scoring.
- 11. Replacement of parts or components when a repair is deemed appropriate (e.g. brake rotor resurfacing or engine block reboring).
- 12. Replacement of batteries for the keyless entry or security key fobs over 1 year.
- 13. Any repairs for vehicles exported from Canada to other Countries by individuals or organizations other than Honda Canada Inc., and where such vehicles are normally operated outside Canada.
- 14. Replacement or repair of audio and/or navigation components when damage or inoperation is due to fluid, broken or stuck CDs, DVDs or foreign objects in the compact disc/DVD/DVD-A carrier etc., are not warrantable.

### Exceptionally Few Exceptions.

## YOUR RUST PERFORATION AND SURFACE CORROSION WARRANTIES DO NOT COVER:

- 1. Body panel rust caused by abuse or lack of maintenance.
- 2. Rust where paint has been damaged by normal road hazards such as stones and debris.
- 3. Rust caused by a body panel being submerged in water, sand or mud, or exposed to corrosive gas or environmental fallout.
  - 4. Rusting or perforation of an accessory component.
- 5. Paint matching. Due to the effects caused by time and the environment, Acura reserves the right to decide whether painting the repaired or replaced panel to match the original finish is practical. Acura will not under any circumstances pay for painting the entire car solely for paint matching.

### YOUR GENUINE ACURA ACCESSORY WARRANTY DOES NOT COVER:

- 1. Any accessory installed improperly on an Acura other than the year or model it was designed to fit.
  - 2. Acura accessories purchased outside of Canada.
- 3. Any claim presented without adequate proof of accessory purchase and/or installation date and odometer reading at time of installation.

### YOUR GENUINE ACURA REPLACEMENT PARTS WARRANTY DOES NOT COVER:

- 1. Any claim presented without adequate proof of purchase date, installation date and odometer reading at the time of installation.
- 2. Parts considered to be normal maintenance items such as filters, brake linings, etc., unless they are defective in material or workmanship.
- 3. Parts installed in vehicles used for racing, competition or off-road applications.

### YOUR REPLACEMENT MUFFLER LIFETIME LIMITED WARRANTY DOES NOT COVER:

- 1. All other exhaust system parts such as pipes, hangers, clamps, gaskets or other mounting hardware.
- 2. Mufflers supplied as original equipment or any muffler installed while the Distributor's Warranty is in effect.
- 3. Replacement mufflers not originally installed by an Acura dealer.
- 4. Additional labour and/or exhaust system parts which are damaged while performing warranty repairs under this warranty.

### Exceptionally Few Exceptions.

#### SPECIAL NOTES ON WARRANTIES AND RESPONSIBILITIES.

The warranties set forth in this brochure are the only and the entire written warranties given by Acura with respect to your Acura vehicle.

- 1. No dealer or his agent or employee is authorized or empowered to extend or enlarge upon these warranties on behalf of Acura by any written or oral statement or advertisement (except through an Acura Plus extended warranty contract).
- 2. To the extent the law permits, Acura disclaims any responsibility for loss of time or use of the vehicle, transportation or towing cost (except as described in this booklet) and any other indirect, incidental or consequential damages, inconveniences or commercial loss.

- 3. Acura reserves the right at any time to make changes in design or specification of any Acura vehicle or any part, without notice and without incurring obligation to make or install similar changes on vehicles and/or parts previously purchased.
- 4. The provisions contained in the written warranties set forth above are not intended to limit, modify, take away from, disclaim or exclude any warranties set forth in the operation of the Consumer Products Warranty Act, 1977 (Saskatchewan), The Consumer Product Warranty and Liability Act (New Brunswick), The Consumer Protection Act (Quebec), or any other provincial or federal legislation.

### Away From Home Repairs

#### **EMERGENCY REPAIRS**

Acura recognizes that your vehicle could develop a serious problem needing immediate repair when you are away from home and it was necessary to perform that repair at a facility other than an Acura dealer. Acura will reimburse you for the repair if:

• The repair would normally be covered by one of the warranties in this booklet.

and

• All Acura dealers within 150 Km of the breakdown were closed at the time, or there were no Acura dealers within 150 Km.

and

• The vehicle was immobile, or attempting to drive the vehicle would cause further damage or be unsafe.

and

• The repair was necessary to permit you to continue your trip to your destination or your home.

For reimbursement of repair costs, go to your local Acura dealer. You must show a copy of the paid receipt, and the replaced part(s). The dealer will reimburse you for the parts and you will be reimbursed for labour at a geographically-appropriate labour rate for Acura's recommended time allowance.

#### **EMERGENCY REPAIRS IN THE U.S.A.**

Warranty coverage on your Acura is provided by Honda Canada Inc. through Canadian Acura dealers. Canadians who are in the U.S. on vacation, or who are temporarily located in the U.S. for business reasons may obtain warranty coverage from a local U.S. Acura dealer. Because Canadian Warranty Coverage may differ from U.S. Warranties, owners of Canadian vehicles should have documentation with them to confirm the original date of purchase of their vehicle, entitlement to warranty coverage, as well as a copy of this Warranty book to indicate their applicable warranty coverage to the U.S. dealer.

### **RELOCATING OUTSIDE CANADA OR EXPORTING YOUR VEHICLE**

New Acuras sold in Canada are designed to comply with Canadian safety and emissions standards. If you plan to export your Acura to another country and register it there, we recommend that you contact the Acura distributor or vehicle import agency in that country to determine their requirements. Honda Canada Inc. does not have this information.

Also, be advised that any modifications to your Acura that may be required to meet another country's standards may be expensive, and getting your Acura serviced in another country may be difficult.

### Acura Plus

#### ACURA PLUS PUTS TIME ON YOUR SIDE.

If you plan to drive your new Acura for a longer period of time or a higher number of kilometres than covered by the Acura warranties already mentioned, Acura Plus will be of interest to you.

Acura Plus offers you a choice of protection packages. Ask your Acura dealer for the Acura Plus package that meets your needs. These protection packages are:

	Comprehensive	Roadside Assistance
5 years/100,000 km 6 years/100,000 km 6 years/160,000 km 7 years/130,000 km 7 years/160,000 km 7 years/200,000 km	<ul><li>\( 0 \)</li><li>\( 0 \)</li></ul>	<ul><li>\( 2 \)</li><li>\( 2 \)</li><li>\( 2 \)</li><li>\( 2 \)</li><li>\( 2 \)</li><li>\( 2 \)</li><li>\( 2 \)</li></ul>
8 years/200,000 km	<b>/</b> 1	<b>/</b> 2
UPGRADEABLE PLUS FOR LEASE		
First Period - 4 years/100,000 km Second Period - 3 years/60,000km OR		<b>√</b> ②
First Period - 5 years/120,000km	<b>/</b> 1	<b>/</b> 2
Second Period - 2 years/40,000km	<b>√</b> 3	<b>/</b> 2



- Time starts from original vehicle registration date and ends at the time or distance travelled limitation, whichever comes first.
- ② Extends the original four(4) years Roadside Assistance.
- 3 Extends the First Period of coverage.

#### LEASES.

You can now protect your lease investment with an Upgradeable Plus for Lease ("UPL"). Here's how it works: at the time you lease your vehicle, you can pick up a Comprehensive Plan for the First Period. If you later purchase your vehicle, or determine that you will be driving more than the kilometre term purchased in the First Period of your lease, you have the option to upgrade your UPL Plan for the Second Period of Coverage. The Second Period of Coverage must be purchased before the First Period of Coverage matures.

Regardless of whether you lease or purchase your vehicle, you will find the coverage to be both extensive and of the superior quality that is synonymous with the Acura name. Plans are transferable under most conditions, to the next owner, making your vehicle investment that much more appealing.

#### **ROADSIDE ASSISTANCE.**

As a valued owner of a new Acura vehicle, you are entitled to the Roadside Assistance Program, in addition to your "Manufacturer's Vehicle Warranties".

Acura Plus provides a network of more than 20,000 approved towing and roadside service facilities. Every one is pre-screened and qualified to provide round-the-clock towing and roadside assistance.

In the event of a breakdown or an emergency anywhere in Canada or while travelling in the continental U.S.A., simply call 1-800-565-PLUS (7587) and help will be on the way.

For a period of four (4) years, commencing from the date of first registration, Acura Plus Roadside Assistance will automatically provide you with Roadside coverage to minimize inconvenience resulting from unforeseen mechanical breakdowns, lockouts and accidents. Refer to your roadside assistance booklet for details.

### Change of Address / Ownership / Leasing

### DON'T MAKE A MOVE WITHOUT LETTING YOUR ACURA DEALER KNOW.

If moving to a new town, or a different part of town means changing Acura dealers, be sure you visit your new Acura dealer so that he or she may register you as an owner. Please do so as soon as possible. That way we'll be able to keep you up-to-date on important Acura news releases and money-saving promotions. Plus, you'll help avoid any lapses in your maintenance schedule or confusion in your warranty coverage.

### SAME ACURA. PROUD NEW OWNER.

New or used, we're glad you chose Acura. And we'd like to keep in touch with you so that you can enjoy all the benefits of Acura product updates and special promotions for Acura owners. Your local Acura dealer will be pleased to see to it that you and your Acura are on our mailing list. So make the first trip in your Acura a visit to your Acura dealer.

### LEASING YOUR ACURA? YOU CAN STILL KEEP INFORMED.

While your leased Acura is owned by the leasing company, you can still receive information updates and exciting special promotion releases directly from us. Simply visit your Acura dealer and register with him or her. That way you won't miss any of the added benefits that come with driving a new Acura.

#### CHANGE OF OWNERSHIP INFORMATION CARD.

For your convenience, a change of owner information card may be found in the centre of this book. Please complete it and mail it to us to be sure our vehicle files are kept accurate and up-to-date.

### PRIVACY STATEMENT

The owner information submitted may be used by Acura and its related companies, their dealers and service providers to communicate marketing, product and service information to you. If you prefer not to receive marketing information, please contact us at 1-888-922-8729.

### Problems Are No Problem For Your Acura Dealer.

Your Acura dealer should be able to solve any problem or answer any question regarding the service and operation of your Acura. Should a special problem arise, please follow these steps:

- 1. Contact the Service Manager at your dealership. If he or she is unable to resolve the matter;
- 2. Contact the Dealer Principal or General Manager of the dealership. Then, if necessary;
- 3. Contact Acura Client Services using the information below.

HONDA CANADA INC. 180 Honda Boulevard Markham, ON L6C 0H9 www.acura.ca

Telephone Toll Free: 1-888-922-8729 Fax Toll Free: 1-877-939-0909 E-mail: acura\_cr@ch.honda.com

Your complete satisfaction is our paramount goal. We will do all that is possible to ensure that your experience of owning and driving an Acura is always a pleasurable one.

# Our Dedication To Your Satisfaction Goes Even Farther.

Occasionally a customer complaint cannot be resolved through the three-step Customer Satisfaction Procedure described previously. If, after exhausting these procedures your problem is still not resolved, you have yet another option.

Acura endeavours to resolve all of customer vehicle concerns through our dealer network and with our direct assistance where necessary. Occasionally a customer complaint cannot be resolved despite our best efforts.

In these instances, you may wish to contact the Canadian Motor Vehicle Arbitration Plan (CAMVAP). CAMVAP is an independent organization that assists in resolving disputes with the manufacturer about defects in your vehicle's assembly or materials or, how the manufacturer is applying or administering its new vehicle warranty.

For more information on CAMVAP, and to obtain a copy of the CAMVAP consumer guide entitled "Your Guide to CAMVAP", please call 1-800-207-0685 or see CAMVAP's website (www.camvap.ca).

### With A Little Care, Your Acura Investment Will Pay Even Greater Dividends.

In designing and building your new Acura we have employed some of the most advanced rust-inhibiting treatments and techniques available. Double-sided, electro-galvanized steel has been used extensively and the rugged unit-body has been designed to eliminate many potential rust areas.

Our attention to these details, combined with a little extra attention on your part can help keep your Acura sparkling and rust-free a lot longer, especially when you know the tricks of the trade.

Rust is caused by two factors. The first is the accumulation of dirt and moisture in hard to get at cavities and other areas under your car. The second is the removal of paint and protective coatings on the outside and underneath the vehicle caused by stones, gravel or minor accidents.

While it is difficult to generalize, certain environmental conditions affect the rate of corrosion. Regions which experience high relative humidity, especially when temperatures are above the freezing point will be subject to accelerated corrosion. Also, regions where the atmosphere is affected by industrial pollution or where salt is used for de-icing roads are prime candidates for increased rates of corrosion.

### A GOOD WASHING DOES MORE GOOD THAN YOU'D THINK.

You should wash your vehicle at regular intervals, and at least once a week under adverse conditions. When washing, be sure that your Acura is in the shade and the paint surface is cool. Begin by softening up the dirt on the underside of the body and radiator area with a jet of water. Then rinse the entire body until the dirt is loosened up.

Next, wash the dirt off using a sponge and plenty of soapy water. A soap specialized for washing vehicles is available from your Acura dealer. Or a mild dish washing detergent mixed with fresh, clean, lukewarm (not hot) water may be used. After soaping, the vehicle should be rinsed thoroughly.

After each washing, take a moment to inspect the body finish for any nicks or scratches in the paint which could give rust a place to begin.

Also, check the underside of the vehicle to ensure that it is free from built-up dirt and that all protective undercoatings are intact.

Be careful to clear out any drain holes in the bottom of the doors and tailgates. If your Acura has ventilation holes in the bottom of either the rocker panels or the rear fenders, they should also be cleared out. You should also inspect the strips adjoining all windows to ensure that they are diverting water from entering the body panels.

Hot water is not recommended, especially in freezing conditions as it may cause painted surfaces to crack. Also, in freezing conditions, do not wash your vehicle unless you can dry it completely. Door locks and rubber seals are particularly sensitive to damage caused by freezing.

During the winter months it is important to clean your Acura's underside with either high pressure water or steam. This should include the wheelhousings, bumpers, the muffler, tailpipe and brackets.

If you are unable to perform this yourself, you should locate a car wash equipped to perform this service.

In choosing a car wash you should be aware that recycled cleaning solutions which have not been adequately treated have proven to be contributing factors to corrosion. Check with your car wash operator. These recommendations also apply to vehicles used in areas known to be above normal in atmospheric salts (such as coastal regions) and those having above normal atmospheric corrosives such as sulphur dioxide.

### TOUCH UP TIPS.

If any metal has been exposed due to scratches or chips from road debris, the area should be treated immediately, by your Acura dealer, a qualified auto body repair shop or yourself. If you choose to do the job yourself, here are some important pointers:

- 1. Scrape the damaged surface completely clean of any rust with sandpaper, a penknife or similar object.
  - 2. Apply an anti-rust primer to the area and let it dry.
- 3. After drying, sand the edges for smoothness without exposing more metal.
- 4. Apply the matching touch-up paint which is available from your Acura dealer's Parts Department.

If only the exterior paint has been chipped, and no metal has been exposed, simply sand the edges smooth and apply the matching body paint.

Anytime you see an indication of either cosmetic or external corrosion, or perforation corrosion, however caused, you should attend to it immediately to prevent further damage.

### With a Little Care, Your Acura Investment Will Pay Even Greater Dividends

Should your Acura sustain more serious body damage, you should have it restored to original condition by your Acura dealer or a qualified auto body shop. If you choose the latter, make certain that all replaced or repaired parts have been protected against corrosion.

Also, to maintain your Rust Perforation and Surface Corrosion warranties, ensure that only genuine Acura parts or Acura-approved parts are used as replacements.

#### CHECK THE PASSENGER AND CARGO COMPARTMENTS.

Not all corrosion begins on the outside of your vehicle. Moisture is often trapped under the floor carpets or trunk mats. In time, it can corrode and weaken the floor and trunk panels. You can help prevent this by removing any loose protective mats and allowing them, and the area under them, to dry. The use of a wet-type vacuum cleaner will also be helpful.

Certain cargoes, such as chemicals, fertilizer, cleaners, and de-icing salts are particularly corrosive in nature. Transporting these materials makes it necessary for owners to take special precautions to protect their vehicles from related corrosion.

#### CHOOSE THE RIGHT MUD AND STONE SHIELDS.

If you do much of your driving on gravel and loose stone surfaces, or on roads that are heavily salted, consider buying mud or stone shields which mount on the lower body edge behind each wheel. For best results, the shield should extend as close to the road as is practical. Small, purely decorative shields may be of little benefit. Also, be sure the fitting of such shields is also corrosion resistant. Your Acura dealer has mud and stone shields specifically designed for your Acura and will be pleased to properly install them for you.

### **GARAGING YOUR ACURA.**

Many different factors will influence your decision whether to garage your new Acura or not.

If the garage is poorly ventilated or damp from driving the car in and out when wet or covered with snow, it is probably better to keep the vehicle outdoors. This is particularly true when the temperature is below freezing. However, if the vehicle is used less often and the garage is kept clean and dry, you should keep it garaged.

#### **ALLOY WHEELS**

Clean your Acura's aluminum alloy wheels as you do the rest of the exterior. Only use a mild, non-antibacterial detergent and soft brush or sponge to clean the wheels, and rinse them thoroughly. The wheels have a protective clear-coat that keeps the aluminum from corroding and tarnishing. Using harsh chemicals, including some commercial wheel cleaners, or stiff brushes can damage this clear-coat.

#### **CARPETS**

Vacuum the carpeting frequently to remove dirt. Use a foam-type carpet cleaner. Follow the instructions that come with the cleaner, applying it with a sponge or soft brush. Keep the carpeting as dry as possible by not adding water to the foam.

### **SEAT BELTS**

If your seat belts get dirty, you can use a soft brush with a mixture of mild non-antibacterial soap and warm water to clean them. **Do not use bleach, dye, or cleaning solvents.** They can weaken the belt material. Let the belts air-dry before you use the car. You can use a clothes pin or binder clip fastener to keep the belt extended until it dries.

### **FABRICS**

Vacuum dirt and dust out of the material frequently. For general cleaning, use a solution of mild soap and lukewarm water, letting it air dry. To clean off hard to remove spots, use a commercially available fabric cleaner. Test it on a hidden area of fabric first, to make sure it does not bleach or stain the fabric. Follow the instructions that come with the cleaner.

#### **VINYL SURFACES**

Remove dirt and dust with a vacuum cleaner. Wipe the vinyl with a soft cloth dampened in a solution of mild soap and water. Use the same solution with a softbristle brush on more difficult spots. You can also use commercially available spray or foam-type vinyl cleaners.

### **WINDOWS**

Clean the windows, inside and out, with a commercially available glass cleaner. You can also use a mixture of one part white vinegar to ten parts water. This will remove the haze that builds up on the inside of the windows. Use a soft cloth or paper towels to clean all glass and clear plastic surfaces. The rear window defogger wires are bonded to the inside of the glass. Wiping vigorously up and down can dislodge and break the defogger wires. When cleaning the window, use gentle pressure and wipe side to side.

### The Parts And Service Your Acura Started With Are The Best To Stay With.

No one has the investment in genuine Acura parts, or a staff with the cumulative years of Acura service experience your Acura dealer does. That's a tremendous investment. Take advantage of it, and it can also be an investment that rewards you handsomely.

For one thing, you'll always know that your Acura is getting nothing less than genuine, guaranteed Acura parts... designed by Acura for nothing less than the best fit and finish. And you can be sure they'll deliver all the performance and reliability that was engineered into your Acura in the first place.

The same thinking applies to your Acura dealer's service. Factory-trained technicians, using the latest diagnostic equipment and up-to-the-minute factory service bulletins, are simply better qualified to do a better job. And, of course, their work is guaranteed.

In terms of peace of mind, those two considerations alone are worth a great deal. And, when combined with your Acura dealer's highly competitive pricing, plus a regular schedule of special promotions, chances are you'll also realize some substantial savings.

Then there's the established fact that people who maintain their Acura to original equipment standards can expect fewer mechanical problems plus more value for their Acura at trade-in time.

This may make you feel uncomfortably like a captive audience, but we simply can't guarantee the quality of another manufacturer's parts or the calibre of someone else's service.

It all comes down to this. We set very high standards for the cars we manufacture as well as our replacement parts and service. Chances are, those high standards are one of the reasons you chose Acura in the first place. So, why risk compromising them now that you are a new Acura owner?

Your Acura dealer offers parts and service at very competitive prices. And along with it, quality you can count on. So keep the percentages in your favour by keeping your Acura 100% Acura.

### Preventive Maintenance. The Little Things You Do Can Add Up To A Lot.

#### RECOMMENDED MAINTENANCE SCHEDULE

Some parts of your new Acura will require servicing and replacement more regularly than others. Keeping your Acura's maintenance on schedule also helps keep your warranties valid.

PLEASE FOLLOW THE MAINTENANCE REQUIREMENTS LISTED IN THE OWNER'S MANUAL, INDICATED BY THE MAINTENANCE MINDER (IF EQUIPPED) OR VISIT WWW.ACURA.CA IN THE SECTION ACURA OWNERS, SELECT ACURA SERVICE & PARTS, AND CLICK ON MAINTENANCE CALCULATOR.

Between visits to your Acura dealer for scheduled maintenance, your Acura will respond most positively to a little care and attention from you. Here are a few things you can do to help reduce the possibility of future repairs.

### 1. WASH WITH CARE.

Caked up mud and salt on the underbody are a prime cause of body corrosion. So, take care to flush out the underbody with a garden hose or at the car wash. The chart on page 31 shows key areas you shouldn't overlook.

#### 2. THE FIRST STEP IN PROTECTING YOUR FINISH.

Twice a year you should give your Acura a good waxing. This will help protect the finish. Always wax your Acura in the shade when the paint surface is cool. Covering over exposed metal helps prevent rust. So, if you find any minor scratches in the paint, your Acura dealer has touch-up paint to match your Acura's body colour. Dirt embedded in fabric causes it to wear more quickly, so it's a good idea to shampoo your Acura's interior occasionally - just like you do your home furniture.

#### 3. DON'T OVERLOOK LOOKING UNDER THE HOOD.

All automobile engines tend to consume a little engine oil. This varies depending on your driving habits and the type of driving you do. Every second gas-up, it's wise to check your Acura's oil level. If you use a "self-serve" gas station, check the oil yourself.

### 4. MAINTAIN ENGINE EFFICIENCY. CHECK YOUR COOLANT.

The water and anti-freeze in your Acura's cooling system helps keep it running at the proper and most efficient temperature. This mixture evaporates slowly, therefore it should be checked periodically. Before the winter season, let your Acura dealer check the quality of your anti-freeze and restore it to its proper strength.

#### 5. A DIRTY AIR FILTER COSTS PERFORMANCE.

Your Acura's engine needs a good supply of air for efficient fuel combustion. Over time, its air filter can become clogged, reducing performance and fuel economy. Ask your Acura dealer to inspect and replace this filter according to your maintenance schedule, especially if you do most of your driving on dusty roads.

#### 6. FRESH WIPERS MAKE A CLEAN SWEEP.

Windshield wipers wear out through use and damage from the sun's ultra-violet rays. Because clear vision is essential to good driving, check your wipers from time to time. Your Acura dealer will have exact replacements if and when you need them. It's also a good idea to carry a spare.

### 7. CLEAR THE ROAD AHEAD.

Always keep your windshield washer reservoir topped up. And, periodically inspect the washer jets to make sure they're free of dirt and in good operating condition.

### 8. WORN TIRES WARN OF OTHER PROBLEMS.


Tires that are over-inflated or under-inflated will not only have a negative effect on your Acura's precise handling, they'll also wear unevenly. Check your tires occasionally to see that they are inflated to the level recommended in your owner's manual. Check for uneven tread wear. It's a sign that precision adjustments are needed. Also, be sure to have your Acura dealer rotate your tires regularly to help extend tread life.

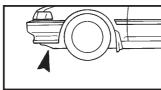
#### ORIGINAL EQUIPMENT MEANS ORIGINAL QUALITY.

Genuine Acura parts are the same as those which came with your new Acura. So their fit, quality and performance will be nothing less than Acura perfect. Your Acura dealer always has a good stock on hand for over-the-counter quick replacement when you need them.

### A Good Wash Up Keeps Rust Down.

Eliminate build-ups of dirt and salt from your Acura's underbody, and you'll be doing a lot to help eliminate rust. Here are the prime locations that need a good hosing out from time to time.



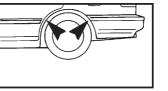


1. The area above the subframe may be washed out through access under the hood and from under the vehicle.

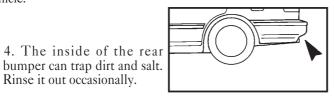
Rinse it out occasionally.

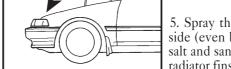


2. Wash the inside of the front and rear wheelhousings to prevent dirt and salt build-up.



3. Dirt and salt tend to build up on the control arm pivot mounts. A blast from your garden hose will keep them clear.





5. Spray the radiator fins from the back side (even behind the fan) to rinse away salt and sand that may accumulate in the radiator fins.



# Dealers / Répertoire des concessionnaires

Dealer Concessionnaire	Address Adresse	Phone Téléphone	Fax Fax
ALBERTA NORTHWEST ACURA	125 CROWFOOT WAY N.W. CALGARY, AB T3G 2R2	403-239-6677	403-239-4777
SILVERHILL ACURA	5728 MACLEOD TRAIL S. CALGARY, AB T2H 0J6	403-253-6060	403-252-5401
SOUTHVIEW ACURA	9820-34 AVENUE EDMONTON, AB T6E 6L1	780-989-8888	780-701-0330
WESTSIDE ACURA	17456 - 102ND AVE. EDMONTON, AB T5S 1K2	780-484-5444	780-484-2279
ACURA OF RED DEER	1824 49TH AVENUE. RED DEER, AB T4R 2N7	403-343-0400	403-348-8125
BRITISH COLUMBIA LOUGHEED ACURA	1288 LOUGHEED HWY. COQUITLAM, BC V3K 6S4	604-522-6118	604-525-8695
HARMONY ACURA	2576 HWY. 97 N. KELOWNA, BC V1X 4J4	250-861-3003	250-861-5932
NORTH SHORE ACURA	828 AUTO MALL DRIVE N. VANCOUVER, BC V7P 3R8	604-929-6736	604-990-7623
ACURA OF LANGLEY	19447 LANGLEY BYPASS SURREY, BC V3S 6K1	604-539-2111	604-539-2841
RICHMOND ACURA	4211 NO. 3 RD. RICHMOND, BC V6X 2C3	604-278-8999	604-278-2933
BURRARD ACURA	2222 BURRARD ST. Vancouver, BC V6J 5A5	604-736-8890	604-736-4323
CAMPUS ACURA	3347 OAK STREET VICTORIA, BC V8X 1R2	250-388-6921	250-475-2237

Dealer Concessionnaire	Address Adresse	Phone Téléphone	Fax Fax
MANITOBA CROWN ACURA	1700 WAVERLY ST. WINNIPEG, MB R3T 5V7	204-269-9551	204-269-9697
NEW BRUNSWICK PRECISION MOTOR CAR	160 BAIG BLVD. MONCTON, NB E1E 1C8	506-853-1116	506-853-9104
NEWFOUNDLAND TUCKER ACURA	P.O. BOX 459 915 TOPSAIL ROAD MOUNT PEARL, NL AIN 2C4	709-364-2423	709-364-7211
NOVA SCOTIA ATLANTIC ACURA	30 BEDFORD HWY. HALIFAX, NS B3M 2J2	902-457-1555	902-443-4284
ONTARIO ACURA EAST	250 WESTNEY ROAD S. AJAX, ON L1S 7P9	905-428-8888	905-428-8904
STERNE ACURA	15795 YONGE ST. AURORA, ON L4G 1P4	416-324-3232 905-841-1400	905-841-8650
ACURA OF BARRIE	125 MAPLEVIEW DRIVE BARRIE, ON L4N 9H7	705-727-0000	705-734-0567
ACURA 2000	2250 QUEEN ST., E. BRAMPTON, ON L6T 3S1	905-458-7100	905-458-7109
ACURA ON BRANT	629 BRANT STREET BURLINGTON, ON L7R 2H1	905-333-4144	905-333-3820
ACURA SHERWAY	2000 THE QUEENSWAY ETOBICOKE, ON M9C 5H5	416-620-1987	416-620-1373
ACURA OF HAMILTON	925 MAIN ST. W. HAMILTON, ON L8S 4P3	905-528-7335	905-528-0894
FAIRVIEW ACURA	2685 KINGSWAY DR. KITCHENER, ON N2C 1A7	519-893-9000	519-893-9105

Dealer Concessionnaire	Address Adresse	Phone Téléphone	Fax Fax
ACURA WEST	759 WONDERLAND RD., N. LONDON, ON N6H 4L1	519-657-1557	519-657-1571
MAPLE ACURA	111 AUTO VAUGHAN DR. MAPLE, ON L6A 4A1	905-832-1277	905-832-1201
MARKHAM ACURA	5201 HIGHWAY 7 MARKHAM, ON L3R 1N3	905-948-8866	905-948-8805
ERIN MILLS ACURA	3025 WOODCHESTER DR. MISSISSAUGA, ON L5L 3V3	905-828-5800	905-828-3495
ACURA OF OAKVILLE	1525 /1535 NORTH SERVICE RD. W. OAKVILLE , ON L6M 2W2	905-825-8777	905-825-8737
CAMCO ACURA	1475 CARLING AVE. OTTAWA, ON K1Z 7L9	613-728-8888	613-728-2045
PERFORMANCE ACURA	270 LAKE ST. ST. CATHARINES, ON L2N 4H1	905-937-1811	905-937-1848
ACURA OF NORTH TORONTO	7064 YONGE STREET THORNHILL, ON L4J 1V7	905-882-9660	905-882-9661
BALMORAL PARK ACURA	868 COPPER CRESCENT THUNDER BAY, ON P7B 6C9	807-345-1212	807-345-1308
DOWNTOWN ACURA	183 FRONT ST. E. TORONTO, ON M5A 1E7	416-867-1577	416-867-9795
SASKATCHEWAN			
DILAWRI ACURA	1921 1 ST AVE. REGINA, SK S4R 8G4	306-525-5600	306-525-4420
ACURA CENTRE OF SASKATOON	655 CIRCLE DR. E. SASKATOON, SK S7K 7Y2	306-242-8688	306-244-0552